Monthly Report 03/01/2007–03/31/2007

XXXXXXXXXXXX

Prepared For

XXXXXXX XXXXXXXXX XXXXXXXXXXXXXXX

Prepared byEDWARD A RUSOWICZ CFP® NFP SECURITIES, INC

6345 Balboa Blvd Ste 290 Encino, CA 91316

Monthly Report

XXXXXXXX XXXXXXXXXX XXXXXXXXXX EDWARD A RUSOWICZ CFP® NFP SECURITIES, INC 6345 Balboa Blvd Ste 290 Encino, CA 91316 310-869-7355 XXXXXXXXXXX

Period: 03/01/2007-03/31/2007

Created: 10/29/2007

Table of Contents

Portfolio Snapshot (pie)	1
Disclosure	2

Monthly Report

XXXXXXXXX XXXXXXXXXX XXXXXXXXXXX EDWARD A RUSOWICZ CFP® NFP SECURITIES, INC 6345 Balboa Blvd Ste 290 Encino, CA 91316 310-869-7355 XXXXXXXXXX

Period: 03/01/2007-03/31/2007

Created: 10/29/2007

Portfolio Snapshot

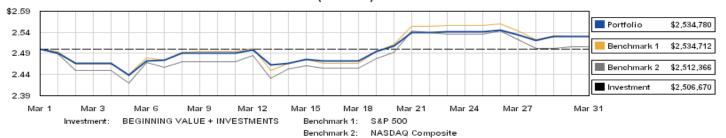
As of: 03/31/07			Since Start Date(\$)	Last Year(\$)	YTD(\$)	Last Qtr(\$)	Selected Period(\$)
Portfolio Value			06/17/05	2006	03/31/07	Q4,2006	03/01/07 - 03/31/07
\$2,534,780.48		Beginning Value	0.00	1,915,513.04	2,473,952.05	2,106,102.34	2,506,677.66
		Net Contributions	2,083,334.56	301,567.58	1,414.61	244,747.59	-7.12
Gain/Loss		Change in Value	451,445.92	256,871.43	59,413.82	123,102.12	28,109.93
Realized	Unrealized	Ending Value	2,534,780.48	2,473,952.05	2,534,780.48	2,473,952.05	2,534,780.48
-\$514.68	\$181,771.21	Investment Return	13.10%	13.12%	2.40%	5.76%	1.12%

Performance By Account

Acct Number	Start Date	Value(\$)	Allocation(%)	Since Start Date(%)	Last Year(%)	YTD(%)	Last Qtr(%)	Selected Period(%)
		03/31/07	03/31/07		2006	03/31/07	Q4,2006	03/01/07 - 03/31/07
XXXXXXX	06/17/2005	989,707.84	39.0	14.22	14.80	2.68	6.54	1.23
XXXXXXX	06/27/2005	881,247.76	34.8	12.84	11.98	2.62	5.55	1.14
XXXXXXX	06/17/2005	411,991.73	16.2	12.57	13.37	1.74	6.27	1.00
XXXXXXX	12/13/2006	127,057.40	5.0	0.94	N/A	2.10	N/A	0.97
XXXXXXX	12/13/2006	124,775.74	4.9	-0.87	N/A	1.16	N/A	0.66

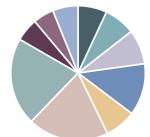
Portfolio Value Selected Period: 03/01/2007-03/31/2007

Portfolio Value (millions)



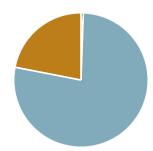
Asset Allocation As of: 03/31/07 100% = \$2,534,780

Investment Objective



Investment Objective	Amount(\$)	Alloc(%)
COMMON STOCK	176,202.85	7.0
GROWTH & INCOME	191,015.00	7.5
GROWTH - DOMESTIC	211,717.72	8.4
MID CAP	316,795.38	12.5
MUNICIPAL - SINGLE STATE	192,481.27	7.6
NON-US EQUITY	497,480.91	19.6
OTHER	537,529.24	21.2
SECTOR - FINANCIAL	146,350.05	5.8
SECTOR -	132,711.28	5.2
SMALL CAP	132,496.77	5.2

Asset Type



Asset Type	Amount(\$)	Alloc(%)
CASH OR EQUIVALENTS	15,624.33	0.6
EQUITY	1,968,875.85	77.7
FIXED INCOME	550,280.29	21.7

Monthly Report

XXXXXXXX XXXXXXXX XXXXXXXXX

EDWARD A RUSOWICZ CFP® NFP SECURITIES, INC 6345 Balboa Blvd Ste 290 Encino, CA 91316 310–869–7355 XXXXXXXXX

Period: 03/01/2007-03/31/2007

Created: 10/29/2007

Disclosure:

Securities offered through NFP Securities, Inc, member NASD/SIPC. NFP Securities, Inc and NFP SECURITIES, INC are non-affiliated companies. Values are as of 03/31/2007. Transactions or adjustments that are entered near the end of a month and do not post until the following month could create a discrepancy between the sponsor statement and this report. In the event of any discrepancy, the sponsor's valuation shall prevail. Please note, Albridge Solutions uses a Modified Dietz calculation to figure the Rate of Return.

Performance data quoted represents past performance and does not guarantee future results. The investment return and principal of an investment will fluctuate so that an investor's shares, when redeemed, may be worth more or less than original cost. The values represented in this report may not reflect the true original cost of the client's initial investment.

For fee-based accounts only: The figures may or may not reflect the deduction of investment advisory fees. If the investment is being managed through a fee-based account/agreement those applicable advisory fees will reduce the investment/portfolio return(s). Refer to your Investment Advisor's Form ADV, Part II. The information contained in these reports is collected from sources believed to be reliable. However, you should always rely on your statements received directly from product sponsors.

If you have any questions regarding your report, please call your representative